

# SPECIFICATION DATA

# FlexVu® Explosion-Proof Universal Display Unit Model UD10



# **DESCRIPTION**

The FlexVu® Model UD10 is recommended for applications that require a gas detector with digital readout of detected gas levels as well as analog 4-20 mA output with HART, relay contacts, and Modbus RS485 (FOUNDATION™ Fieldbus option available). The UD10 Universal Display Unit is designed for use with Det-Tronics gas detectors such as GT3000, PIR9400, PIRECL, OPECL, C706x\*, Model 505/CGS, CGS\*\* or NTMOS, as well as generic linear 4-20 mA sensors. The display unit is designed and approved as a 'stand alone' device and performs all the functions of a gas controller.

Gas concentration and unit of measurement are indicated on a digital display. The display unit provides a linear isolated/non-isolated 4-20 mA DC output signal (with HART) that corresponds to the detected gas concentration.

All electronics are enclosed in an explosion-proof aluminum or stainless steel housing. The display unit is used with a single detector that may be either coupled directly to the UD10, or remotely located using a sensor termination box. The UD10 features non-intrusive calibration. A magnet is used to perform calibration as well as to navigate the UD10's internal menu.

The UD10 Universal Display can be used with various 4-20 mA gas detection devices, with or without HART. The unit provides display, output and control capabilities for the gas detector.

The UD10 utilizes the following I/O:

Signal Inputs: 4-20 mA loop from the sensing device

User Inputs: Magnetic switches (4) on the display panel

HART communication (handheld field communicator

or AMS)

FOUNDATION™ Fieldbus (if selected)

Signal Outputs: 4-20 mA output loop with HART

Modbus RS485 or FOUNDATION™ Fieldbus Three alarm relays and one fault relay

Visible Outputs: Backlit LCD display

HART slave interface via HART communicator.

# FEATURES AND BENEFITS

- Universal design supports multiple Det-Tronics sensors or generic linear 4-20 mA sensors.
- Local digital LCD display continuously indicates gas level, gas type, and units measured.
- · Backlit and heated display.
- Non-intrusive calibration quickly performed by one person.
- Rugged construction approved for use in classified hazardous areas.
- Linear isolated/non-isolated 4-20 mA output with HART.
- Non-intrusive menu allows device configuration without de-classifying the hazardous area.
- Internal magnetic switches provide a non-intrusive user interface.
- Smart capabilities with access to sensor information and measurement range.
- Event logs: Calibration with date and time stamp.
- Fault logs: Detector fault, Low power and General fault.
- Alarm logs: High gas alarm, Low gas alarm and Aux alarm.
- \* C7065E O<sub>2</sub> detector is not supported.
- \*\* Requires the use of a CGS Interface Board. See Instruction Manual 95-8661 for details.

### **SPECIFICATIONS**

**Operating Voltage** 24 Vdc nominal, operating range is 18 to 30 Vdc.

**Operating Power** Standard model, with heater and backlight off:

No alarm: 1.5 watts @ 24 Vdc.

Alarm: 3 watts @ 24 Vdc (20 mA current output,

and all 3 alarm relays energized.)

Backlight on: 0.5 watt additional. Heater on: 3.5 watts additional.

CGS model: Add 4 watts with CGS interface board

and CGS sensor installed.

Maximum power in alarm, with heater and backlight on:

7 watts @ 30 Vdc (Standard model) 11 watts @ 30 Vdc (CGS model)

NOTES: – Heater turns on when the internal temperature drops below –10°C. Heater

function can be disabled to save power.

 Appropriate relays will be activated when a fault or alarm occurs.

**Current Output** Linear isolated 4-20 mA output with HART.

Maximum loop resistance 600 ohms at 18 to 30 Vdc.

Relay Contacts Three Alarm Relays:

Form C, 5 amperes at 30 Vdc. Selectable energized/de-energized. Selectable latching/non-latching.

One Fault Relay:

Form C, 5 amperes at 30 Vdc.

Normally energized for no fault condition with

power applied.

Operating Temperature -55°C to +75°C.

Storage Temperature -55°C to +75°C.

**Humidity Range** 5 to 95% RH (Det-Tronics verified).

Wiring Terminals 14 to 18 AWG wire can be used.

Conduit Entries 3/4" NPT or M25.

**Enclosure Material** Epoxy coated aluminum or 316 stainless steel.

**Shipping Weight** Aluminum: 4.15 pounds (1.88 kilograms).

Stainless Steel: 10.5 pounds (4.76 kilograms).

Warranty 12 months from date of installation or 18 months

from date of shipment, whichever occurs first.

Electro-Magnetic EMC Directive 2004/108/EC Compatibility EN55011 (Emissions)

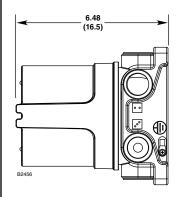
EN50270 (Immunity).

Refer to Instruction Manual 95-8661 for in-depth information regarding the FlexVu UD10

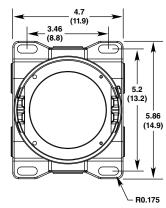
Universal Display Unit.

### **Dimensions**

Dimensions shown in inches (centimeters).



FM:



Certification

FM

(F)

Class I, Div. 1, Groups B, C & D (T5); Class I, Div. 2, Groups B, C & D (T4); Class I, Zone 1/2 AEx d IIC (T5);

Class II/III, Div. 1/2, Groups E, F & G.

Tamb -55°C to +75°C NEMA/Type 4X, IP66 Conduit seal not required.

Performance verified in accordance with:

ANSI/ISA-92.00.01

ANSI/ISA-12.13.01 (CGS excluded)

FM 6310/6320

ANSI/ISA-12.13.04/FM 6325

CSA: CSA 08 2029512.

Class I, Div. 1, Groups B, C & D (T5); Class I, Div. 2, Groups B, C & D (T4); Class II/III, Div. 1/2, Groups E, F & G.

 $(Tamb = -55^{\circ}C \text{ to } +75^{\circ}C)$ 

Type 4X

Conduit seal not required.

Performance verified in accordance with:

CSA C22.2 #152.

Ex d IIC T5

T<sub>amb</sub> –55°C to +75°C FM08ATEX0042X

P66

Performance verified in accordance with: EN 60079-29-1 and EN 50241-1/-2.

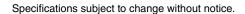
IECEx: Ex d IIC T5 Gb

Tamb -55°C to +75°C IECEx FMG 08.0010X

IP66

Performance verified in accordance with:

IEC 60079-29-1.



Det-Tronics, the DET-TRONICS logo, and FlexVu are registered trademarks or trademarks of Detector Electronics Corporation in the United States, other countries, or both. Other company, product, or service names may be trademarks or service marks of others.



### **Detector Electronics Corporation**

6901 West 110th Street • Minneapolis, Minnesota 55438 USA
Operator: (952) 941-5665 or (800) 765-FIRE
Customer Service: (952) 946-6491 • Fax (952) 829-8750
http://www.det-tronics.com • E-mail: det-tronics@det-tronics.com

©Copyright Detector Electronics Corporation 2012. All rights reserved.